ESSIE SUFFOLKS







2022 SALES CATALOGUE

PERFORMANCE RECORDED, MV ACCREDITED, SCRAPIE MONITORED, CLA TESTED, FARM ASSURED





PERFORMANCE RECORDED, MV ACCREDITED, SCRAPIE MONITORED, CLA TESTED, FARM ASSURED

LOT 2

H6:21:02237

Sire: ESSIE CLASSIC



	Breed average	Top 25%	Top10%	Top 5%	Top 1%
2021 Terminal Sire Index	x 150	203	251	279	333
2021 Maternal Index	149	187	221	242	281

	8 Week Weight EBV	8 week Weight adj	Scan Weight	Scan Weight EBV	Muscle Depth EBV	Lean Weight	Gigot EBV	Terminal Sire Index	Maternal Index	
EBV	3.61	40kgs	62kgs	8.40	2.89	1.72	2.02	429	322	
Тор	1%	56 days	120 days	1%	1%	1%	2%	1%	1%	

LOT 1

BORN: Twin

H6:21:02240, STOCK RAM

Sire: ESSIE DARCY



LOT 3

H6:21:02310

Born: Triplet

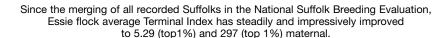
Sire: ESSIE DARCY

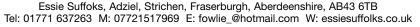
	8 Week Weight EBV	8 week Weight adj	Scan Weight	Scan Weight EBV	Muscle Depth EBV	Lean Weight	Gigot EBV	Terminal Sire Index	Maternal Index
EBV	4.42	37kgs	72kgs	11.08	2.65	1.47	5.15	483	322
Top	1%	56 days	119 days	1%	1%	1%	1%	1%	1%

8 week Scan Scan Muscle Lean Gigot Terminal Maternal Weight Weight Weight Weight Depth Weight EBV Sire Index Index EBV adi **EBV** EBV **EBV** 4.47 36kgs 64kgs 11.12 2.25 0.77 0.72 411 360 Top 56 days 111days 1% 1% 10% 1% 1%

Analysis Date: 23-06-2022

Analysis Date: 23-06-2022









H6:21:02300 Born: Triplet

Sire: ESSIE DARCY

LOT 6

H6:21:02167 Born: Twin

Sire: ESSIE DANTE



	8 Week Weight EBV	8 week Weight adj	Scan Weight	Scan Weight EBV	Muscle Depth EBV	Lean Weight	Gigot EBV	Terminal Sire Index	Maternal Index
EBV	3.54	32kgs	63kgs	8.56	3.80	0.98	0.94	406	317
Тор	1%	56 days	112 days	1%	1%	1%	5%	1%	1%

	8 Week Weight EBV	8 week Weight adj	Scan Weight	Scan Weight EBV	Muscle Depth EBV	Lean Weight	Gigot EBV	Terminal Sire Index	Maternal Index
EBV	4.02	25kgs	67kgs	10.34	2.46	0.81	1.67	384	281
Тор	1%	56 days	104 days	1%	1%	1%	1%	1%	1%

LOT 5

H6:21:02304 Born: Twin

EBV

Top

Sire: ESSIE DANTE





LOT 7

H6:21:02235

Born: Twin

Sire: ESSIE DARCY

8 Week Weight EBV	8 week Weight adj	Scan Weight	Scan Weight EBV	Muscle Depth EBV	Lean Weight	Gigot EBV	Terminal Sire Index	Maternal Index
2.62	33kgs	55kgs	6.13	4.53	1.37	0.65	386	308
3%	56 days	112 days	4%	1%	1%	1%	1%	1%

8 week Scan Scan Muscle Gigot Terminal Maternal Lean Weight Weight Weight Weight Depth Weight **EBV** Sire Index Index EBV ΕĖV adi **EBV EBV** 1.90 37kgs 60kgs 4.37 4.37 1.40 2.20 379 293 56 days 120 dsys 10% 1% 1% 1%

Analysis Date: 23-06-2022

Analysis Date: 23-06-2022

Since the merging of all recorded Suffolks in the National Suffolk Breeding Evaluation, Essie flock average Terminal Index has steadily and impressively improved to 5.29 (top1%) and 297 (top 1%) maternal.





H6:21:02224 Born: Single Sire: ESSIE DANTE

LOT 10

H6:21:02327 Born: Twin

Sire: ESSIE CLASSIC



8 Week 8 week Weight EBV adi **EBV** 2.88 43kgs 56 days qoT

Scan Weight 64kgs 120 days

Scan Weight **EBV** 6.78 2%

Muscle Depth EBV 3.15

Lean Weight 1.39 1%

Gigot Maternal Terminal **EBV** Sire Index Index 1.27 379 250 1% 2%

EBV qoT

8 week Weight EBV Weight adi 4.01 41kgs 56 days

Scan Scan Weight Weight EBV 61kgs 9.32 109 davs 1%

Muscle Depth EBV 1.79 3%

Giaot Lean **EBV** Weight 0.98 1.15 1% 2%

Maternal Terminal Sire Index Index 373 283 1% 1%

LOT 9

H6:21:02170 Born: Twin

Sire: ESSIE DARCY





LOT 11

H6:21:02234 Born: Single

Sire: ESSIE CASSIUS

	8 Week Weight EBV	8 week Weight adj
EBV	3.28	32kgs
Тор	1%	56 days

Scan Scan Weight Weight EBV 54kas 7.75 102 days 1%

Muscle Depth EBV 3.16 1%

Lean Weight 0.90

Gigot Terminal Maternal **EBV** Sire Index Index 1.72 377 287 1% 1% 1%

EBV Top

8 Week 8 week Weight Weight **EBV** adi 3.38 43kgs

Weight 70kas 56 days 120 days

Scan

Scan Weight EBV 7.87

1%

Muscle Depth EBV 2.33 1%

Lean Weight 0.99

Gigot **EBV** 1.36

1%

Terminal Maternal Sire Index Index 365 302 1% 1%

Analysis Date: 23-06-2022

Analysis Date: 23-06-2022

Since the merging of all recorded Suffolks in the National Suffolk Breeding Evaluation, Essie flock average Terminal Index has steadily and impressively improved to 5.29 (top1%) and 297 (top 1%) maternal.





H6:21:02281 Born: Twin

Sire: ESSIE DARCY



H6:21:02208 Born: Twin

Sire: ESSIE CASSIUS



	8 Week Weight EBV	8 week Weight adj	Scan Weight	Scan Weight EBV	Muscle Depth EBV	Lean Weight	Gigot EBV	Terminal Sire Index	Maternal Index
EBV	3.39	30kgs	63kgs	8.55	2.47	0.91	1.35	364	262
Тор	1%	56 days	113 days	1%	1%	1%	1%	1%	1%

	8 Week Weight EBV	8 week Weight adj	Scan Weight	Scan Weight EBV	Muscle Depth EBV	Lean Weight	Gigot EBV	Terminal Sire Index	Maternal Index
EBV	2.81	42kgs	64kgs	6.30	3.22	1.06	-1.02	362	292
Top	2%	56 days	121 days	3%	1%	1%	Ave	1%	1%

LOT 13

H6:21:02315 Born: Twin

Sire: ESSIE DANTE





LOT 15

H6:21:02296 Born: Quads

Sire: ESSIE BISMARCK

	-	3 week Weight adj	Scan Weight	Scan Weight EBV	Muscle Depth EBV	Lean Weight	Gigot EBV	Terminal Sire Index	Maternal Index
EBV		29kgs	52kgs	6.70	3.52	1.12	1.22	363	274
Top		6 days	110 days	2%	1%	1%	1%	1%	1%

8 Week 8 week Scan Scan Muscle Gigot Terminal Maternal Lean Weight Weight Weight Weight Depth Weight **EBV** Sire Index Index EBV adi **EBV** EBV **EBV** 3.12 28kgs 59kgs 8.09 2.24 0.96 0.65 360 309 Top 56 days 112 days 1% 10% 1% 1%

Analysis Date: 23-06-2022

Analysis Date: 23-06-2022

Since the merging of all recorded Suffolks in the National Suffolk Breeding Evaluation, Essie flock average Terminal Index has steadily and impressively improved to 5.29 (top1%) and 297 (top 1%) maternal.





H6:21:02377 Born: Single Sire: ESSIE DANTE

LOT 18

H6:21:02366 Born: Twin

Sire: ESSIE DANTE



	8 Week Weight EBV	8 week Weight adj	Scan Weight
EBV	2.16	44kgs	51kgs
Ton	7%	65 days	103 days



an	N
ght	Ľ
V	
4	
6	

Muscle Depth FBV	
4.61	
1%	

e	Lean Weigh
	1.35
	1%

Gigot	Terminal	Materna
EBV	Sire Index	Index
0.34	357	282
Ave	1%	1%

EBV

qoT

8 Week Weight EBV	8 week Weight adi
3.58	32kgs
1%	56 days

Scan Scan Weight Weight **EBV** 58kgs 8.90 1% 104 davs

Muscle Depth EBV 1.85 3%

Lean Weight	Gigot EBV	Te Sir
0.91	0.99	
1%	4%	

minal Index	Maternal Index
350	279
۱%	1%

LOT 17

H6:21:02306 Born: Single

Sire: ESSIE DANTE



LOT 19

H6:21:02301

Born: Triplet

Sire: ESSIE DARCY

	8 Week Weight EBV	8 week Weight adj
EBV	2.25	35kgs
Тор	5%	56 days

Sca	Scan
Weig	Weight
EB	
5.3	57kgs
5%	11 days

Muscle	
Depth	
EBV	
3.85	
1%	

Lean Weight	
0.94	
1%	

n ıht	Gigot EBV	Termi Sire In
4	1.78	356
)	1%	1%

iigot EBV	Terminal Sire Index	Maternal Index	
1.78	356	269	
1%	1%	1%	

EBV Top Wei

eek	8 week
ght	Weight
8V	adj
66	28kgs

<	Scan
t	Weight
;	54kgs
_	440 dava

Scan
Weight
EBV
6.13

Muscle Depth	
EBV	
3.48	

e	Lea
1	Wei
	0.9

n	Gigot	Terminal	N
Jht	EBV	Sire Index	
1	1.44	345	

Index 286

Analysis Date: 23-06-2022

Analysis Date: 23-06-2022

Since the merging of all recorded Suffolks in the National Suffolk Breeding Evaluation, Essie flock average Terminal Index has steadily and impressively improved to 5.29 (top1%) and 297 (top 1%) maternal.





H6:21:02311 Born: Triplets

LOT 22

H6:21:02378 Born: Twin

Sire: ESSIE COMMANDER



	8 Week Weight EBV	8 week Weight adj	Scan Weight	Scan Weight EBV	Muscle Depth EBV	Lean Weight	Gigot EBV	Terminal Sire Index	Maternal Index
EBV	4.00	36kgs	59kgs	9.74	1.10	0.64	0.72	344	324
Тор	1%	56 days	111 days	1%	10%	1%	10%	1%	1%

	8 Week Weight EBV	8 week Weight adj	Scan Weight	Scan Weight EBV	Muscle Depth EBV	Lean Weight	Gigot EBV	Terminal Sire Index	Maternal Index
EBV	4.66	49kgs	63kgs	10.92	-0.15	0.77	-0.17	337	305
Top	1%	56 days	103 days	1%	Ave	1%	Ave	1%	1%

LOT 21

H6:21:02154

Born: Twin

Sire: ESSIE HAKA



LOT 23

H6:21:02393

Born: Single

Sire: ESSIE WARRIOR II

	8 Week Weight EBV	8 week Weight adj	Scan Weight	Scan Weight EBV	Muscle Depth EBV	Lean Weight	Gigot EBV	Terminal Sire Index	Maternal Index
EBV	3.65 1%	40kgs 56 davs	65kgs 107 davs	8.67 1%	2.09 2%	0.54 1%	-0.25	340 1%	280 1%
Тор	1%	56 days	107 days	1%	2%	1%	Ave	1%	1%

	8 Week Weight EBV	8 week Weight adj	Scan Weight	Scan Weight EBV	Muscle Depth EBV	Lean Weight	Gigot EBV	Terminal Sire Index	Maternal Index
EBV	4.42	42kgs	59kgs	10.63	0.46	0.62	1.20	336	318
Top	1%	56 days	100 days	1%	25%	1%	2%	1%	1%

Analysis Date: 23-06-2022

Analysis Date: 23-06-2022

Since the merging of all recorded Suffolks in the National Suffolk Breeding Evaluation, Essie flock average Terminal Index has steadily and impressively improved to 5.29 (top1%) and 297 (top 1%) maternal.



H6:21:02210 Born: Twin

Sire: ESSIE EXCEL

LOT 26

H6:21:02314 Born: Twin

Sire: ESSIE DANTE



	8 Week Weight EBV	8 week Weight adj	Scan Weight	Scan Weight EBV	Muscle Depth EBV	Lean Weight	Gigot EBV	Terminal Sire Index
EBV	3.13	38kgs	63kgs	7.32	2.72	0.75	0.35	335
Тор	1%	56 days	121 days	1%	1%	1%	25%	1%

	8 Week Weight EBV	8 week Weight adj	Scan Weight	Scan Weight EBV	Muscle Depth EBV	Lean Weight	Gigot EBV	Terminal Sire Index	Maternal Index
EBV	2.66	29kgs	50kgs	6.17	2.84	1.04	1.22	333	257
Top	3%	56 days	110 days	4%	1%	1%	2%	1%	1%

LOT 25

H6:21:02286 Born: Twin

EBV

Top

Sire: ESSIE DANTE



Maternal

Index

278

1%



LOT 27

H6:21:02162

Born: Twin

Sire: ESSIE DARCY

8 Week Weight EBV	8 week Weight adj	Scan Weight	Scan Weight EBV	Muscle Depth EBV	Lean Weight	Gigot EBV	Terminal Sire Index	Maternal Index
2.99	35kgs	56kgs	6.95	2.15	0.90	1.28	334	331
1%	56 days	113 days	2%	1%	1%	1%	1%	1%

8 Week 8 week Scan Scan Muscle Gigot Terminal Maternal Lean Weight Weight Weight Weight Depth Weight **EBV** Sire Index Index EBV adi **EBV** EBV **EBV** 2.87 29kgs 51kgs 6.91 2.65 0.69 1.36 329 292 Top 56 days 105 days 1% 1% 1%

Analysis Date: 23-06-2022

Analysis Date: 23-06-2022

Since the merging of all recorded Suffolks in the National Suffolk Breeding Evaluation, Essie flock average Terminal Index has steadily and impressively improved to 5.29 (top1%) and 297 (top 1%) maternal.



H6:21:02333 Born: Triplet

Sire: ESSIE CLASSIC

LOT 30

H6:21:02243 Born: Twin

Sire: : ESSIE COMMANDER



	8 Week Weight EBV	8 week Weight adj	Scan Weight	Scan Weight EBV	Muscle Depth EBV	Lean Weight	Gigot EBV	Terminal Sire Index	Maternal Index
EBV	1.72	29 kgs	45kgs	3.55	3.65	1.37	1.47	328	252
Тор	10%	56 days	109 days	25%	1%	1%	1%	1%	1%

	8 Week Weight EBV	8 week Weight adj	Scan Weight	Scan Weight EBV	Muscle Depth EBV	Lean Weight	Gigot EBV	Terminal Sire Index	Maternal Index
EBV Top	4.26 1%	39kgs	69kgs	10.47 1%	-0.31 Ave	0.76 1%	-1.08 Ave	324 1%	277 1%
Тор	1%	56 days	119 days	1%	Ave	1%	Ave	1%	1%

LOT 29

H6:21:02259 Born: Triplet

EBV

Top

Sire: ESSIE DANTE



LOT 31

H6:21:02166 Born: Twin

Sire: ESSIE DANTE

8 Week Weight EBV	8 week Weight adj	Scan Weight	Scan Weight EBV	Muscle Depth EBV	Lean Weight	Gigot EBV	Terminal Sire Index	Maternal Index
2.39	29kgs	55kgs	5.50	3.58	1.13	0.70	328	293
5%	56 days	117 days	5%	1%	1%	10%	1%	1%

8 Week 8 week Scan Scan Muscle Gigot Terminal Maternal Lean Weight Weight Weight Weight Depth Weight **EBV** Sire Index Index EBV ΕĖV adi **EBV EBV** 32kgs 55kas 6.95 2.46 0.81 1.67 324 254 Top 56 days 104 days 1% 1% 1%

Analysis Date: 23-06-2022

Analysis Date: 23-06-2022

Since the merging of all recorded Suffolks in the National Suffolk Breeding Evaluation, Essie flock average Terminal Index has steadily and impressively improved to 5.29 (top1%) and 297 (top 1%) maternal.





H6:21:02215 Born: Twin

Sire: ESSIE DANTE



H6:21:02345 Born: Triplet

Sire: : ESSIE COMET



	8 Week	8 wee
	Weight	Weigh
	EBV	adj
EΒV	3.09	42kgs
Tan	10/	56 do

Scan Weight 65kgs 121 days

Scan **EBV** 7.43 1%

Weight

Muscle Depth EBV 1.66 5%

Giaot Lean Weight **EBV** 0.82 1.27 1%

Terminal Maternal Sire Index Index 323 299 1% 1%

EBV qoT

8 week Weight EBV Weight adj 4.01 38kgs 56 days

Scan Scan Weight Weight EBV 60kgs 9.07 1% 119 davs

Muscle Depth EBV 0.59 25%

Giaot Lean **EBV** Weight 0.87 -0.06 1% Ave

Maternal Terminal Sire Index Index 322 1%

305 1%

LOT 33

H6:21:02254

Born: Twin

Sire: ESSIE DARCY





LOT 35

H6:21:02340

Born: Twin

Sire: ESSIE COMMANDER

	8 Week	8 week
	Weight	Weight
	EBV	adj
EBV	3.00	39kgs
Тор	1%	56 days

Scan Weight 62kgs 117 days 1%

Scan Weight EBV 7.37

Muscle Depth EBV 2.43 1%

Lean Weight 0.63

Giaot **EBV** 1.11 3%

Terminal Sire Index 322 1%

Maternal Index 276 **EBV** Top

1%

8 Week Weight **EBV** 4.51 56 days

8 week Scan Weight Weight adi 39kgs 59kas

108 days

Scan Weight EBV 10.53

1%

Muscle Depth EBV 0.16 Ave

Lean Weight 0.44

Ave

Gigot Terminal **EBV** Sire Index -0.16 321

Index 315 1% 1%

Maternal

Analysis Date: 23-06-2022

Analysis Date: 23-06-2022

Since the merging of all recorded Suffolks in the National Suffolk Breeding Evaluation, Essie flock average Terminal Index has steadily and impressively improved to 5.29 (top1%) and 297 (top 1%) maternal.



H6:21:02258 Born: Twin

Sire: ESSIE DANTE

LOT 38

H6:21:02177 Born: Twin

Sire: : ESSIE HAKA



	8 Week Weight EBV	8 week Weight adj
EBV	2.39	36kgs

56 days

117 days

Scan Weight **EBV** 55kgs 5.30

Scan Weight 6%

Muscle Depth EBV 3.32 1%

Lean Weight 1.09 1%

Gigot Terminal EBV Sire Index 0.70 321 10% 1%

Maternal Index 289 1%

Maternal

Index

306

1%

	8 Wee Weigh
EBV	3.69
Top	1%

8 week Weight adi 41kgs 56 days

Scan Scan Weight Weight 55kgs 90 davs

EBV

9.13

1%

Muscle Depth EBV 1.29 10%

Lean Weight 0.60 1% Ave

Giaot Terminal **EBV** Sire Index -0.30 321 1%

Maternal Index 290 1%

LOT 37

Top

H6:21:02346

Born: Twin

Sire: ESSIE COMET



LOT 39

H6:21:02302

Born: Single

Sire: ESSIE COMMANDER

	8 Week	8 week
	Weight EBV	Weigh
EBV	3.45	41kgs
Ton	10/	56 day

Scan Weight 56kas 108 days

Scan Weight EBV 7.78 1%

Muscle Depth EBV 1.46 6%

Lean Weight 0.92 -1%

Giaot Terminal **EBV** Sire Index 0.16 321 1%

EBV Top

8 Week 8 week Weight Weight EBV adi 3.91 34kgs

Weight 64kas 56 days 112 days

Scan

Scan Weight EBV 9.26

1%

Muscle Depth EBV 0.44 25%

Lean Weight 0.75 Ave

Gigot Terminal **EBV** Sire Index -0.39 317

301 1% 1%

Maternal

Index

Analysis Date: 23-06-2022

Analysis Date: 23-06-2022

Since the merging of all recorded Suffolks in the National Suffolk Breeding Evaluation, Essie flock average Terminal Index has steadily and impressively improved to 5.29 (top1%) and 297 (top 1%) maternal.





H6:21:02212 Born: Triplet

Sire: ESSIE BISMARCK

LOT 42

H6:21:02272 Born: Twin

Sire: : ESSIE BISMARCK -

	8 Week Weight EBV	8 week Weight adj	Scan Weight	Scan Weight EBV	Muscle Depth EBV	Lean Weight	Gigot EBV	Terminal Sire Index	Maternal Index
EBV	2.29	38kgs	55kgs	5.30	2.85	1.05	0.45	316	260
Тор	5%	56 days	121 days	6%	1%	1%	25%	1%	1%

	8 Week Weight EBV	8 week Weight adj	Scan Weight	Scan Weight EBV	Muscle Depth EBV	Lean Weight	Gigot EBV	Terminal Sire Index	Maternal Index
EBV	2.72	34kgs	60kgs	6.63	1.98	0.59	-0.09	311	242
Тор	3%	56 days	115 days	2%	3%	1%	Ave	1%	3%

LOT 41

H6:21:02336

Born: Twins

EBV

Top

Sire: ESSIE COMMANDER



LOT 43

H6:21:02297

Born: Triplet

Sire: ESSIE BISMARCK

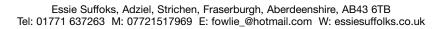
	8 Week Weight EBV	8 week Weight adj	Scan Weight	Scan Weight EBV	Muscle Depth EBV	Lean Weight	Gigot EBV	Terminal Sire Index	Maternal Index
/	4.65	42kgs	66kgs	11.43	0.81	0.06	0.10	313	315
	1%	56 days	109 days	1%	25%	Ave	Ave	1%	1%

8 week Scan Scan Muscle Gigot Terminal Maternal Lean Weight Weight Weight Weight Depth Weight **EBV** Sire Index Index EBV adi EBV EBV **EBV** 2.01 42kgs 47kgs 3.95 2.96 1.05 0.65 310 291 Top 56 days 112 days 12% 1% 10% 1%

Analysis Date: 23-06-2022

Analysis Date: 23-06-2022

Since the merging of all recorded Suffolks in the National Suffolk Breeding Evaluation, Essie flock average Terminal Index has steadily and impressively improved to 5.29 (top1%) and 297 (top 1%) maternal.







H6:21:02361

Born: Triplet

Sire: ESSIE COMMANDER

LOT 46

H6:21:02325

Born: Twin

Sire: : ESSIE DARCY

8 Week

Weight

EBV

3.37

EBV

Top

8 week

Weight

adi

35kgs

56 days

	8 Week Weight EBV	8 week Weight adj	Scan Weight	Scan Weight EBV	Muscle Depth EBV	Lean Weight	Gigot EBV	Terminal Sire Index	Maternal Index
EBV	3.40	29kgs	50kgs	8.07	0.49	0.58	-0.13	307	264
Тор	1%	56 days	105 days	1%	25%	1%	Ave	1%	1%

	8 Week Weight EBV	8 week Weight adj	Scan Weight	Scan Weight EBV	Muscle Depth EBV	Lean Weight	Gigot EBV	Terminal Sire Index	Maternal Index
EBV	1.90	37kgs	46kgs	3.87	3.74	0.87	1.20	306	278
Тор	10%	56 days	109 days	15 %	1%	1%	2%	1%	1%

LOT 45

H6:21:02270 Born: Triplet

EBV

Top

Sire: ESSIE CLASSIC

LOT 47

H6:21:02396

Born: Twin

Muscle

Depth

EBV

0.71

25%

Sire: ESSIE WARRIOR II

Lean

Weight

0.71

Gigot

EBV

0.98

5%

Terminal

Sire Index

305

Maternal

Index

268

1%

8 Week Weight EBV	8 week Weight adj	Scan Weight	Scan Weight EBV	Muscle Depth EBV	Lean Weight	Gigot EBV	Terminal Sire Index	Maternal Index
2.33	47kgs	55kgs	5.05	2.28	0.97	1.06	307	243
5%	56 davs	115 davs	8%	1%	1%	3%	1%	3%

Analysis Date: 23-06-2022

Analysis Date: 23-06-2022

Scan

Weight

EBV

8.12

1%

Scan

Weight

49kgs

98 days

Since the merging of all recorded Suffolks in the National Suffolk Breeding Evaluation, Essie flock average Terminal Index has steadily and impressively improved to 5.29 (top1%) and 297 (top 1%) maternal.



H6:21:02360 Born: Triplet

Sire: ESSIE COMMANDER

LOT 50

H6:21:02218

Born: Twin

Sire: ESSIE CRUSADER

8 Week

Weight

EBV

3.17

EBV

Top

8 week

Weight

adi

42kgs

56 days

	8 Week Weight EBV	8 week Weight adj	Scan Weight	Scan Weight EBV	Muscle Depth EBV	Lean Weight	Gigot EBV	Terminal Sire Index	Maternal Index
EBV	3.95	32kgs	56kgs	9.56	-0.15	0.52	-0.13	305	266
Тор	1%	56 days	105 days	1%	Ave	2%	Ave	1%	1%

	8 Week Weight EBV	8 week Weight adj	Scan Weight	Scan Weight EBV	Muscle Depth EBV	Lean Weight	Gigot EBV	Terminal Sire Index	Maternal Index
EBV	2.80	39kgs	60kgs	6.51	2.10	0.55	0.13	303	265
Тор	2%	56 days	120 days	3%	2%	2%	Ave	1%	1%

LOT 49

H6:21:02307

Born: Twin

EBV

Top

Sire: ESSIE BALDRICK

LOT 51

H6:21:02355

Born: Single

Muscle

Depth

EBV

2.32

1%

Sire: ESSIE CASSIUS

Lean

Weight

0.44

4%

Gigot

EBV

-0.11

Ave

Terminal

Sire Index

303

	8 Week Weight EBV	8 week Weight adj	Scan Weight	Scan Weight EBV	Muscle Depth EBV	Lean Weight	Gigot EBV	Terminal Sire Index	Maternal Index
1	3.59	36kgs	60kgs	8.92	1.64	0.43	0.05	304	333
	1%	56 days	111 days	1%	5%	5%	Ave	1%	1%

Analysis Date: 23-06-2022

Analysis Date: 23-06-2022

Scan

Weight

EBV

7.33

1%

Scan

Weight

59kgs

106 days

Since the merging of all recorded Suffolks in the National Suffolk Breeding Evaluation, Essie flock average Terminal Index has steadily and impressively improved to 5.29 (top1%) and 297 (top 1%) maternal.

Essie Suffoks, Adziel, Strichen, Fraserburgh, Aberdeenshire, AB43 6TB Tel: 01771 637263 M: 07721517969 E: fowlie_@hotmail.com W: essiesuffolks.co.uk



Maternal

Index

254

1%



H6:21:02245 Born: Twin

Sire: ESSIE BISMARCK



H6:21:02324 Born: Single

Sire: : ESSIE HAKA



EBV	
Ton	

8 Week	8 week
Weight	Weight
EBV	adj
2.75 3%	38kgs 56 days

Scan Weight 60kgs 119 days

Scan Weight EBV 6.39 3%

Muscle Depth EBV 1.37 8%

Lean Weight 0.87 1%

Giaot Maternal Terminal **EBV** Sire Index Index 0.75 301 214 9% 1% 8%

EBV

qoT

Weight EBV 3.10

Weight Weight adj 38kgs 60kgs 56 days 109 davs

8 week

Scan

Weight EBV 7.58 1%

Scan

Muscle Depth EBV 1.38 8%

Giaot Lean **EBV** Weight 0.65 -0.36 1% Ave

Terminal Sire Index 299

1%

Maternal Index 213 8%

LOT 53

H6:21:02265 Born: Triplet

Sire: ESSIE COMET

LOT 55

H6:21:02308

Born: Single

Sire: ESSIE BALDRICK

EBV Top

Weight adj	Weight EBV
34kgs	3.64
56 days	1%



Scan Weight EBV 8.31 1%

Muscle Depth EBV 0.59 25%

Lean Weight 0.83

Gigot Terminal Maternal **EBV** Sire Index Index -0.13 300 292 Ave 1% 1%

EBV Top

8 Week 8 week Weight Weight EBV adi 2.85 33kgs 56 days

Scan Weight 52kas

111 days

Scan Weight EBV 6.84

Muscle Depth EBV 1.24

Lean Weight 0.79

Gigot Terminal **EBV** 0.39 299

25%

Maternal Sire Index Index 307 1% 1%

Analysis Date: 23-06-2022

Analysis Date: 23-06-2022

10%

Since the merging of all recorded Suffolks in the National Suffolk Breeding Evaluation, Essie flock average Terminal Index has steadily and impressively improved to 5.29 (top1%) and 297 (top 1%) maternal.





H6:21:02205 Born: Triplet

Sire: ESSIE BISMARCK

LOT 58

H6:21:02202 Born: Triplet

Sire: ESSIE CASSIUS

	8 Week Weight EBV	8 week Weight adj	Scan Weight	Scan Weight EBV	Muscle Depth EBV	Lean Weight	Gigot EBV	Terminal Sire Index	Maternal Index
EBV	2.70	27kgs	58kgs	6.44	1.71	0.82	0.24	299	273
Тор	3%	56 days	122 days	3%	4%	1%	25%	1%	1%

	8 Week Weight EBV	8 week Weight adj	Scan Weight	Scan Weight EBV	Muscle Depth EBV	Lean Weight	Gigot EBV	Terminal Sire Index	Maternal Index
EBV	1.97	0.18	0.46	4.32	3.21	0.13	0.51	296	324
ACC	69%	56%	69%	77%	75%	77%	42%	72%	58%

LOT 57

H6:21:02179 Born: Twin

EBV

Top

Sire: ESSIE HAKA

LOT 59

H6:21:02233

Born: Twin

Sire: ESSIE SAMSON

8 Week Weight EBV	8 week Weight adj	Scan Weight	Scan Weight EBV	Muscle Depth EBV	Lean Weight	Gigot EBV	Terminal Sire Index	Maternal Index
2.90	35kgs	51kgs	7.18	1.70	0.67	-0.38	296	227
2%	56 days	90 days	1%	4%	1%	Ave	2%	5%

8 Week 8 week Scan Scan Muscle Gigot Terminal Maternal Lean Weight Weight Weight Weight Depth Weight EBV Sire Index Index EBV adi **EBV** EBV **EBV** 1.86 0.06 -0.10 4.19 1.94 0.44 -0.82 295 219 ACC 71% 68% 71% 78% 77% 78% 48% 74% 68%

Analysis Date: 23-06-2022

Analysis Date: 23-06-2022

Since the merging of all recorded Suffolks in the National Suffolk Breeding Evaluation, Essie flock average Terminal Index has steadily and impressively improved to 5.29 (top1%) and 297 (top 1%) maternal.



PERFORMANCE RECORDED, MV ACCREDITED, SCRAPIE MONITORED, CLA TESTED, FARM ASSURED

LOT 60

H6:21:02161 Born: Single

Sire: ESSIE HAKA

LOT 62

H6:21:02206 Born: Triplet

Sire: ESSIE BISMARCK

	8 Week Weight EBV	8 week Weight adj	Scan Weight	Scan Weight EBV	Muscle Depth EBV	Lean Weight	Gigot EBV	Terminal Sire Index	Maternal Index
EBV	2.74	0.00	-0.27	6.56	1.73	-0.71	0.73	289	192
ACC	62%	56%	62%	66%	60%	61%	32%	62%	56%

	8 Week Weight EBV	8 week Weight adj	Scan Weight	Scan Weight EBV	Muscle Depth EBV	Lean Weight	Gigot EBV	Terminal Sire Index	Maternal Index
EBV	2.53	0.15	-0.16	5.93	1.61	-0.55	0.24	287	266
ACC	66%	57%	64%	68%	61%	62%	34%	63%	57%

LOT 61

H6:21:02362 Born: Twin

EBV

ACC

Sire: ESSIE BALDRICK

LOT 63

H6:21:02266

Born: Twin

Sire: ESSIE COMET

Muscle

Depth

EBV

0.75

75%

Gigot

EBV

-0.13

39%

Lean

Weight

-1.27

77%

Terminal

Sire Index

287

72%

Maternal

Index

287

60%

	8 Week Weight EBV	8 week Weight adj	Scan Weight	Scan Weight EBV	Muscle Depth EBV	Lean Weight	Gigot EBV	Terminal Sire Index	Maternal Index
,	2.95	0.12	0.64	7.29	1.13	-0.34	0.88	289	289
	68%	59%	68%	77%	75%	77%	36%	71%	59%

Analysis Date: 23-06-2022 Analysis Date: 23-06-2022

EBV

ACC

8 Week

Weight

EBV

3.36

68%

8 week

Weight

adi

0.12

60%

Scan

Weight

0.82

68%

Scan

Weight

EBV

7.48

77%

Since the merging of all recorded Suffolks in the National Suffolk Breeding Evaluation, Essie flock average Terminal Index has steadily and impressively improved to 5.29 (top1%) and 297 (top 1%) maternal.



H6:21:02278 Born: Triplet

Sire: ESSIE COMET

LOT 66

H6:21:02351 Born: Triplet

Sire: ESSIE COMET

	8 Week Weight EBV	8 week Weight adj	Scan Weight	Scan Weight EBV	Muscle Depth EBV	Lean Weight	Gigot EBV	Terminal Sire Index	Maternal Index
,	2.57	0.04	0.71	5.72	1.41	-0.63	-0.39	285	242
;	70%	62 %	70%	78%	76%	78%	41%	73%	62%

	8 Week Weight EBV	8 week Weight adj	Scan Weight	Scan Weight EBV	Muscle Depth EBV	Lean Weight	Gigot EBV	Terminal Sire Index	Maternal Index
EBV	2.55	0.16	0.45	5.45	1.26	-0.74	-0.87	281	283
ACC	68%	58%	68%	77%	75%	77%	40%	71%	58%

LOT 65

EBV ACC

H6:21:02379

Born: Twin

Sire: ESSIE COMMANDER

LOT 67

H6:21:02164

Born: Twin

Sire: ESSIE CASSIUS

	8 Week Weight EBV	8 week Weight adj	Scan Weight	Scan Weight EBV	Muscle Depth EBV	Lean Weight	Gigot EBV	Terminal Sire Index	Maternal Index
EBV	3.18	0.10	0.75	7.41	0.19	-0.90	-0.17	283	271
ACC	68%	62%	68%	77%	75%	77%	43%	72%	62%

8 week Scan Scan Muscle Gigot Terminal Maternal Lean Weight Weight Weight Weight Depth Weight **EBV** Sire Index Index EBV ΕĖV EBV **EBV** 2.81 0.09 0.37 6.70 1.72 -0.14 -0.66 278 274 ACC 56% 68% 77% 61% 62% 43% 68% 57%

Analysis Date: 23-06-2022

Analysis Date: 23-06-2022

Since the merging of all recorded Suffolks in the National Suffolk Breeding Evaluation, Essie flock average Terminal Index has steadily and impressively improved to 5.29 (top1%) and 297 (top 1%) maternal.





H6:21:02256 Born: Twin Sire: ESSIE HAKA

LOT 70

H6:21:02384 Born: Twin

Sire: ESSIE BALDRICK

	8 Week Weight EBV	8 week Weight adj	Scan Weight	Scan Weight EBV	Muscle Depth EBV	Lean Weight	Gigot EBV	Terminal Sire Index	Maternal Index
EBV	2.52	0.03	0.05	6.04	1.81	-0.88	0.06	276	212
ACC	68%	58%	68%	77%	75%	77%	30%	71%	59%

	8 Week Weight EBV	8 week Weight adj	Scan Weight	Scan Weight EBV	Muscle Depth EBV	Lean Weight	Gigot EBV	Terminal Sire Index	Maternal Index
EBV	2.08	0.04	0.65	4.87	1.91	0.09	0.76	275	247
ACC	69%	61%	69%	77%	75%	77%	39%	72%	61%

LOT 69

H6:21:02169 Born: Single

EBV

ACC

Sire: ESSIE CASSIUS

LOT 71

H6:21:02343 Born: Single

Sire: ESSIE COMET

	8 Week Weight EBV	8 week Weight adj	Scan Weight	Scan Weight EBV	Muscle Depth EBV	Lean Weight	Gigot EBV	Terminal Sire Index	Maternal Index
	3.33	-0.01	0.85	7.29	1.40	-0.02	-0.39	275	256
;	67%	54%	67%	76%	60%	61%	42%	67%	55%

8 week Scan Scan Muscle Gigot Terminal Maternal Lean Weight Weight Weight Weight Depth Weight **EBV** Sire Index Index EBV adi **EBV** EBV **EBV** 3.34 0.06 0.81 7.26 0.39 -0.65 -0.60 271 259 68% 68% 77% 75% 77% 40% 71% 60%

Analysis Date: 23-06-2022 Analysis Date: 23-06-2022

Since the merging of all recorded Suffolks in the National Suffolk Breeding Evaluation, Essie flock average Terminal Index has steadily and impressively improved to 5.29 (top1%) and 297 (top 1%) maternal.



H6:21:02262 Born: Tingle

Sire: ESSIE CASSIUS

LOT 74

H6:21:02274 Born: Twin

Sire: ESSIE BISMARCK



	8 Week Weight EBV	8 weel Weigh adj
EBV	3.44	0.09
ACC	68%	56%

week
eight
adj
0.09
6%

Scan Weight 0.50 68%

Scan Weight **EBV** 8.10 77%

Muscle Depth EBV 0.86 75%

Lean Weight -0.65 77%

EBV -1.39 63%

Gigot

Terminal Maternal Sire Index Index 270 279 77% 58%

EBV ACC

8 Week Weight EBV 2.20 68%

Scan 8 week Weight Weight adj 0.07 -0.10 57% 68%

Scan Weight EBV 4.86 77%

Muscle Depth EBV 1.22 75%

Giaot Lean **EBV** Weight -0.60 0.75 77% 35%

Terminal Sire Index 267

71%

Maternal Index 216 58%

LOT 73

H6:21:02290 Born: Twin

Sire: ESSIE BALDRICK

LOT 75

H6:21:02368

Born: Triplet

Sire: ESSIE HAKA

	8 week	8 week
	Weight	Weight
	EBV	adj
EBV	3.18	0.15
400	600/	600/

Scan Weight 0.40 69%

Scan Weight EBV 7.83 78%

Muscle Depth EBV 0.01 76%

Lean Weight -0.34 77%

Gigot **EBV** 1.05 43%

Terminal Sire Index 268

72%

279 61%

Maternal

Index

8 Week Weight EBV **EBV** 2.18 ACC 69%

8 week Weight adi 0.09 58%

Scan Scan Weight Weight EBV -0.02 5.41 69% 77%

75%

Muscle Depth EBV 1.81

Gigot Lean Weight -0.74

77%

Terminal **EBV** Sire Index -0.56 264 30% 72%

Maternal Index 234 59%

Analysis Date: 23-06-2022

Analysis Date: 23-06-2022

Since the merging of all recorded Suffolks in the National Suffolk Breeding Evaluation, Essie flock average Terminal Index has steadily and impressively improved to 5.29 (top1%) and 297 (top 1%) maternal.





H6:21:02349 Born: Twin Sire: ESSIE H<u>AKA</u>

LOT 78

H6:21:02156 Born: Twin

Sire: ESSIE CASSIUS

	8 Week Weight EBV	8 week Weight adj	Scan Weight	Scan Weight EBV	Muscle Depth EBV	Lean Weight	Gigot EBV	Terminal Sire Index	Materna Index
EBV	2.73	0.07	-0.18	6.57	0.82	-0.82	-0.01	264	209
ACC	68%	56%	68%	77%	75%	77%	30%	71%	57%

	8 Week Weight EBV	8 week Weight adj	Scan Weight	Scan Weight EBV	Muscle Depth EBV	Lean Weight	Gigot EBV	Terminal Sire Index	Maternal Index
EBV	2.46	0.01	0.71	5.64	1.63	0.17	0.02	262	245
ACC	69%	58%	69%	77%	62%	63%	42%	69%	59%

LOT 77

H6:21:02221 Born: Single

EBV

ACC

Sire: ESSIE COMMANDER

LOT 79

H6:21:02204 Born: Triplet

Sire: ESSIE CASSIUS

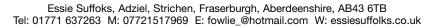
8 Week Weight EBV	8 week Weight adj	Scan Weight	Scan Weight EBV	Muscle Depth EBV	Lean Weight	Gigot EBV	Terminal Sire Index	Maternal Index
3.42	0.07	0.90	7.83	0.74	-0.51	-0.76	263	276
67%	59%	67%	76%	75%	77%	62%	77%	59%

8 week Scan Scan Muscle Gigot Terminal Maternal Lean Weight Weight Weight Weight Depth Weight EBV Sire Index Index EBV adi **EBV** EBV **EBV** 1.51 0.18 0.46 2.71 2.93 0.24 0.51 261 306 ACC 56% 69% 77% 75% 77% 42% 72% 58%

Analysis Date: 23-06-2022

Analysis Date: 23-06-2022

Since the merging of all recorded Suffolks in the National Suffolk Breeding Evaluation, Essie flock average Terminal Index has steadily and impressively improved to 5.29 (top1%) and 297 (top 1%) maternal.





H6:21:02172 Born: Twin

Sire: ESSIE HAKA

LOT 82

H6:21:02386 Born: Twin

Sire: ESSIE BISMARCK



	8 Week	8 week
	Weight	Weigh
	EBV	adj
EBV	2.48	0.07

Scan Scan Weight Weight **EBV** -0.06 6.03 68% 76%

Muscle Depth EBV 1.07 58%

Lean Weight -0.73 58%

Gigot Terminal EBV Sire Index -0.37 261 30% 67%

EBV

ACC

Maternal

Index

214

58%

8 Week Weight EBV 2.32 67%

Scan 8 week Weight Weight adj 0.08 0.06 57% 67%

Scan Weight EBV 5.39 76%

Muscle Depth EBV 1.13 73%

Lean Weight -0.30 76% 29%

Giaot Terminal **EBV** Sire Index -0.04 258 70%

Index 229 57%

Maternal

LOT 81

H6:21:02232

Born: Twin Sire: ESSIE SAMSON



LOT 83

H6:21:02276

Born: Twin

Sire: ESSIE CRUSADER

	8 Week Weight EBV	8 week Weight adj
EBV	1.49	0.06
ACC	71%	68%

Scan Weight -0.10 71% 78%

Scan Weight EBV 3.14

Muscle Depth EBV 1.68 77%

0.00 78%

Lean Weight

48%

Gigot Terminal **EBV** Sire Index -0.82 259 74%

Maternal Index 202 68%

EBV ACC

8 Week 8 week Weight Weight EBV adi 1.61 0.06 69%

Weight -0.33 62% 69%

Scan Scan Weight EBV 3.83

77%

Muscle Depth EBV 1.19 75%

Lean Weight -0.65

77%

Gigot

EBV 1.66 255

43%

Terminal Maternal Sire Index Index 180 72% 62%

Analysis Date: 23-06-2022

Analysis Date: 23-06-2022

Since the merging of all recorded Suffolks in the National Suffolk Breeding Evaluation, Essie flock average Terminal Index has steadily and impressively improved to 5.29 (top1%) and 297 (top 1%) maternal.



H6:21:02383 Born: Single

Sire: ESSIE CASSIUS

LOT 86

H6:21:02356

Born: Twin

Sire: ESSIE COMET

8 Week

8 week

Scan

	8 Week Weight EBV	8 week Weight adj	Scan Weight	Scan Weight EBV	Muscle Depth EBV	Lean Weight	Gigot EBV	Terminal Sire Index	Maternal Index
EBV	2.99	0.03	0.80	6.53	2.11	-0.59	-0.05	254	274
ACC	69%	58%	69%	77%	76%	78%	64%	78%	59%

	8 Week Weight EBV	8 week Weight adj	Scan Weight	Scan Weight EBV	Muscle Depth EBV	Lean Weight	Gigot EBV	Terminal Sire Index	Maternal Index
EBV	2.28	0.06	0.50	4.75	0.76	-0.62	-0.49	253	222
ACC	69%	61%	69%	77%	75%	77%	41%	72%	62%

LOT 85

H6:21:02157

Born: Twin

EBV

ACC

Sire: ESSIE CASSIUS

LOT 87

H6:21:02322

Born: Twin

Sire: ESSIE CASSIUS

Lean

	8 Week Weight EBV	8 week Weight adj	Scan Weight	Scan Weight EBV	Muscle Depth EBV	Lean Weight	Gigot EBV	Terminal Sire Index	Maternal Index
	2.34	0.01	0.71	5.19	1.63	0.17	0.02	254	241
;	69%	58%	69%	77%	62%	63%	42%	69%	59%

Gigot Weight Weight Weight Weight Depth Weight EBV Sire Index Index EBV adi EBV EBV **EBV** 2.52 0.11 0.46 5.40 1.82 -0.14 -0.75 249 273 ACC 69% 56% 69% 77% 75% 77% 42% 72% 58%

Muscle

Scan

Analysis Date: 23-06-2022

Analysis Date: 23-06-2022

Since the merging of all recorded Suffolks in the National Suffolk Breeding Evaluation, Essie flock average Terminal Index has steadily and impressively improved to 5.29 (top1%) and 297 (top 1%) maternal.

Essie Suffoks, Adziel, Strichen, Fraserburgh, Aberdeenshire, AB43 6TB Tel: 01771 637263 M: 07721517969 E: fowlie_@hotmail.com W: essiesuffolks.co.uk



Maternal

Terminal

H6:21:02329 Born: Quad

Sire: ESSIE BALDRICK

LOT 90

H6:21:02203

Born: Triplet

Sire: ESSIE CASSIUS

	8 Week Weight EBV	8 week Weight adj	Scan Weight	Scan Weight EBV	Muscle Depth EBV	Lean Weight	Gigot EBV	Terminal Sire Index	Maternal Index
EBV	1.67	0.17	0.41	3.45	1.44	-0.14	0.83	243	267
ACC	69%	60%	69%	78%	75%	77%	42%	72%	61%

	8 Week Weight EBV	8 week Weight adj	Scan Weight	Scan Weight EBV	Muscle Depth EBV	Lean Weight	Gigot EBV	Terminal Sire Index	Maternal Index
EBV	1.41	0.18	0.46	2.57	2.25	-0.20	0.51	231	290
ACC	69%	56%	69%	77%	75%	77%	42%	72%	58%

LOT 89

H6:21:02294

Born: Twin

Sire: ESSIE HAKA

LOT 91

H6:21:02174

Born: Triplet

Sire: ESSIE HAKA

	8 Week Weight EBV	8 week Weight adj	Scan Weight	Scan Weight EBV	Muscle Depth EBV	Lean Weight	Gigot EBV	Terminal Sire Index	Maternal Index
EBV	1.57	0.04	-0.09	3.69	1.47	-0.69	0.03	234	180
ACC	70%	60%	70%	78%	76%	77%	33%	73%	61%

8 Week 8 week Scan Scan Muscle Gigot Terminal Maternal Lean Weight Weight Weight Weight Depth Weight **EBV** Sire Index Index EBV adi EBV EBV **EBV** 2.32 0.10 -0.02 5.51 0.19 -0.23 -0.05 216 211 ACC 68% 58% 68% 76% 61% 62% 25% 68% 59%

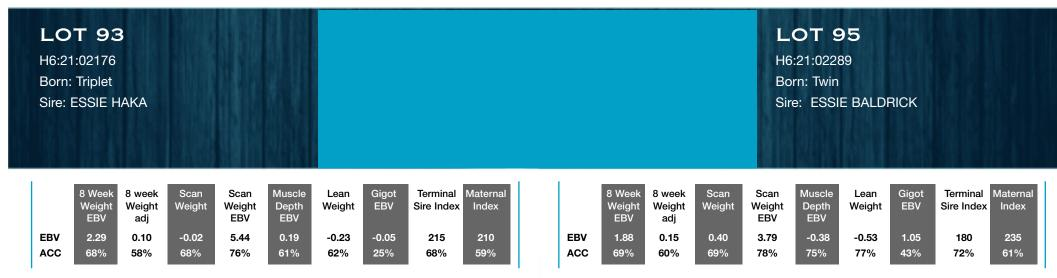
Analysis Date: 23-06-2022

Analysis Date: 23-06-2022

Since the merging of all recorded Suffolks in the National Suffolk Breeding Evaluation, Essie flock average Terminal Index has steadily and impressively improved to 5.29 (top1%) and 297 (top 1%) maternal.







Analysis Date: 23-06-2022

Analysis Date: 23-06-2022



LOT 96 H6:21:02330

Born: Quad

Sire: ESSIE BALDRICK

	8 Week Weight EBV	8 week Weight adj	Scan Weight	Scan Weight EBV	Muscle Depth EBV	Lean Weight	Gigot EBV	Terminal Sire Index	Maternal Index
EBV	0.75	0.17	0.41	1.17	0.45	-0.31	0.83	171	224
ACC	69%	60%	69%	78%	74%	76%	42%	72%	61%



